# **The Furry Temple**

## Intro

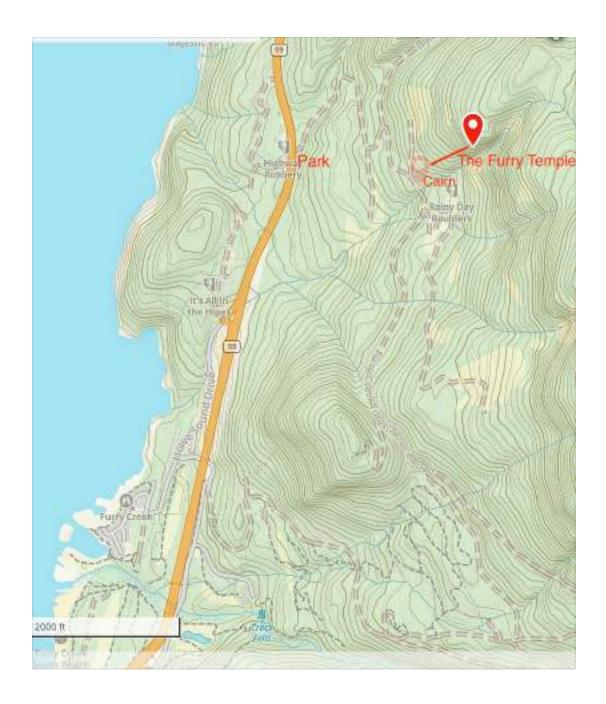
This South facing crag is located in a clearcut, which, for better or for worse, offers panoramic vistas and quick drying stone. The rock is well featured with edges and cracks and has a gritty texture, distinct from the majority of Squamish granite.

The cliff is climbable year round but seeps for a couple days after heavy rains and snows. Summer can be too hot but there is often a breeze that keeps things manageable.

### Approach

Park just off the highway at the Furry Creek FSR in the Northbound lane of HWY 99 about 2.2km North of Furry Creek. Do not block the Gate.


Walk the FSR for 1km to the first bridge. Pick up a trail on the left (cairn) which leads to the cliff 200m further.



#### **Anchors**

This cliff is equipped with hardware largely contributed by the Sea to Sky Route Development Fund. Please donate generously to this fund at sea-to-sky-route-development-fund-phase-2

All the routes are equipped with "clip and drop" anchors, Please don't take the carabiners!! Feel free to top rope through them but please replace worn carabiners with one of your own. It's that easy!



Another day at the Furry Temple



## **Heathen Sector**

- 1. Houses of the Holy 12c 20m 9 Bolts. Technical and strenuous face climbing. FA Ryan Larocque Jan 2024
- 2. Den of Thieves 10b 6 perma draws 17m Start in the short corner right of the fist bolt FA Paul Mcsorley June 2023.
- 3. Idolatry 11d 20m micros to 3". Start as for Den of Thieves and climb cracks to a roof. Handrail out right to a flake and eventually a rest. Continue up the thin crack above. Engaging and exciting. FA Paul McSorley Feb 2024


Proj

Proj

**First Love Sector** 



- 4. Furry Angel 11c 8 bolts (one perma draw)18m face and arête FA Paul McSorley Sept 2023
- 5. First Love 11d 8 bolts plus 1 micro cam (Z4 0.1) 18m. Excellent face climbing to a sting in the tail FA Martine Langelier Sept 2023
- 6. Sundogs 11b/c 18m 6 bolts plus a hand sized piece. Cool face climbing out a fun overhang FA Colin Moorhead Feb 2024
- 7. Buffalo Souljah 12a 15m Micro to mid sized cams, RP's useful. Bouldery crux low, strenuous to place the gear. Shares the anchor with Abraxis FA: Paul McSorley Feb 2024
- 8. Abraxis 11c 15m micro cams to #2 Physical jams at the start easing higher up FA Paul McSorley Sept 2023.



9. Photosynthesis 11b/c 17m 5 bolts optional hand sized piece. Techy cracks and edges FA Colin Moorhead Oct 2023

10. Time Slips Away 5.9 15m Gear to #2. Nice hand and finger crack FA John Nguyen, Tiffany Dang Aug. 2023. Same anchor as Photosynthesis

### **Samurai Sector**



- 11. Solar Panel 12b 18m 5 bolts and 1 each, black and blue Totem 18m Start off the big stump. Thin and nuanced face climbing FA Colin Moorhead Oct 2023
- 12. Shaolin Sunroof 11c 19m Gear to #2 Rp's useful. The crack system right of Solar Panel. High first piece entertaining to the end. FA Paul McSorley Jan 2024
- 13. Otera Crack 10d 18m Gear to #2 Fingers and face to a bulging fingers

and hand crux FA Paul McSorley April 2023

14. The Pickled Samurai 12a 20m Smallest micro cams (BD Z4 #0) to #2 Small nuts and RP's useful. At the jug flake on Otera step right into a layback and continue up to the thin splitter at the top. Physical, testy and fun!

Proj

- 15. Shogun 12c 8 bolts 20m Technical and burly climbing with a sting in the tail roof FA Ryan Larocque May 2023
- 16. Variation start to Shogun in the dihedral on the right 12a/b. FA Ryan Larocque Feb 2024
- 17. Sumo Size Me 10c 18m gear Camalot #2,3,4,5 & 6. Hands, fists and wider FA Paul McSorley Feb 2024

# Maya's Temple

The dome 50m past Sumo Size Me. Worth the short walk to climb this feature.

18. Hop Up Up 11b 6 bolts (2 permas) 18m Unique and fun! Stemming, bouldering and thin face moves. FA Martine Langellier and Paul McSorley March 2024

